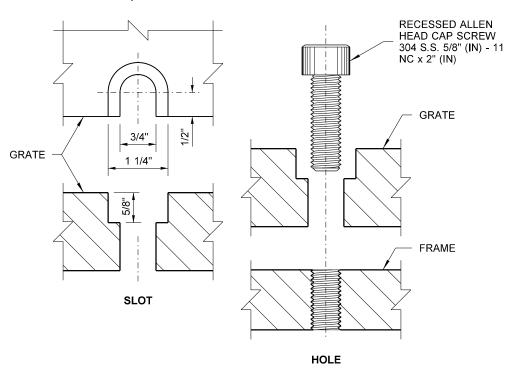
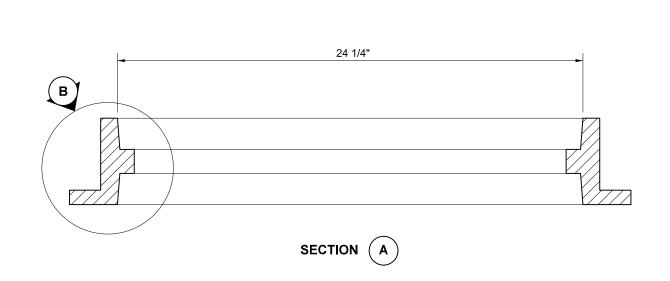


NOTES

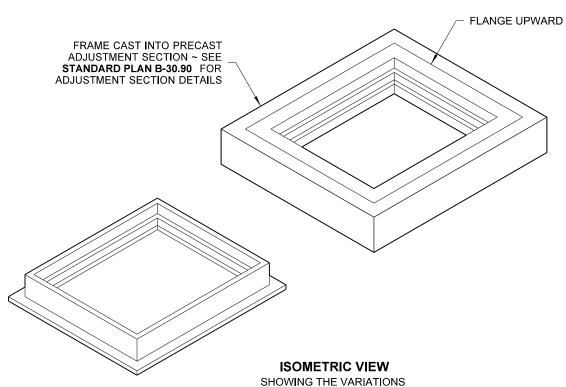
- 1. This frame is designed to accommodate 20" (in) × 24" (in) grates or covers as shown on **Standard Plans B-30.20**, **B-30.30**, **B-30.40**, and **B-30.50**.
- 2. Bolt-down capability is required on all frames, grates, and covers, unless specified otherwise in the Contract. Provide 2 holes in the frame that are vertically aligned with the grate or cover slots. The frame shall accept the 304 Stainless Steel (S.S.) 5/8" (in) 11 NC × 2" (in) allen head cap screw by being tapped, or other approved mechanism. Location of bolt-down holes varies by manufacturer.
- 3. Refer to **Standard Specification Section 9-05.15** and **9-05.15(2)** for additional requirements.



BOLT-DOWN DETAILS SEE NOTE 2



TOP





RECTANGULAR FRAME (REVERSIBLE)

STANDARD PLAN B-30.10-03

SHEET 1 OF 1 SHEET

