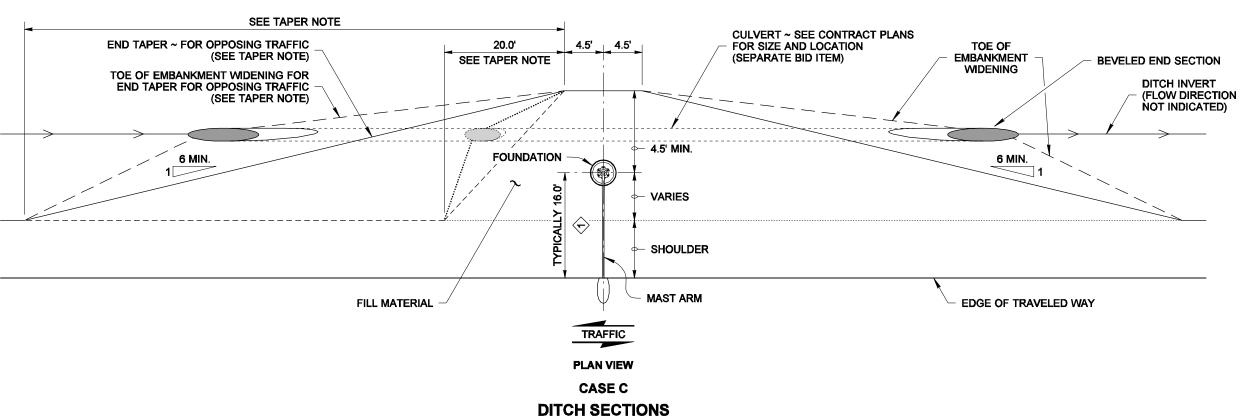



**NOTES** 

1. The Steel Light Standard Placement depicted on this plan is only intended for installations where roadside conditions allow its usage. Roadside conditions may require





## STEEL LIGHT STANDARD PLACEMENT (SLIP BASE)

## STANDARD PLAN J-28.22-00

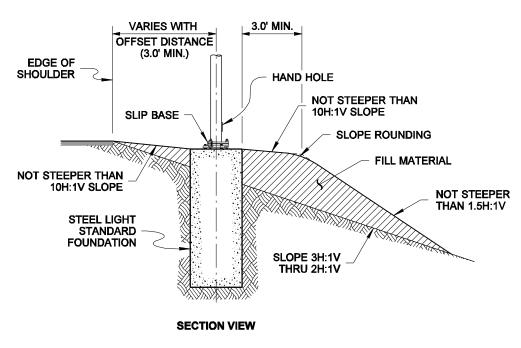
SHEET 1 OF 2 SHEETS

APPROVED FOR PUBLICATION

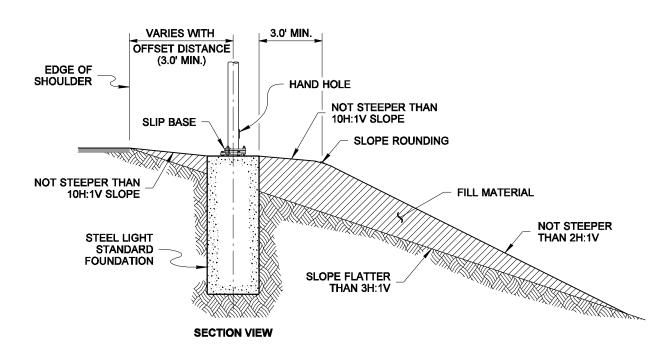
Pasco Bakotich III 08-07-07



ashington State Department of Transportation

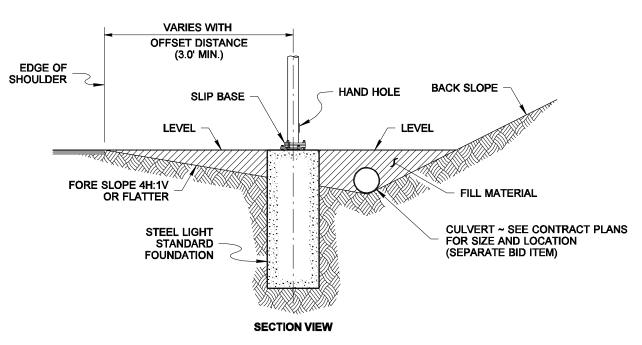


CASE A
SLOPES 3H:1V THRU 2H:1V (MAX.)

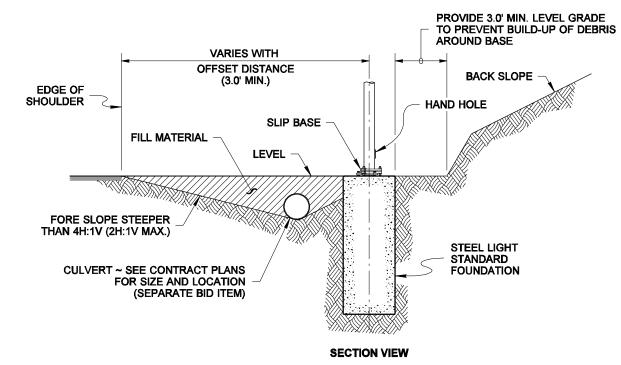


CASE B
SLOPES FLATTER THAN 3H:1V

## **EMBANKMENTS**



CASE C FORE SLOPES 4H:1V OR FLATTER



CASE D FORE SLOPES STEEPER THAN 4H:1V (2H:1V MAX.)



## PLACEMENT (SLIP BASE) STANDARD PLAN J-28.22-00

SHEET 2 OF 2 SHEETS



**DITCH SECTIONS**